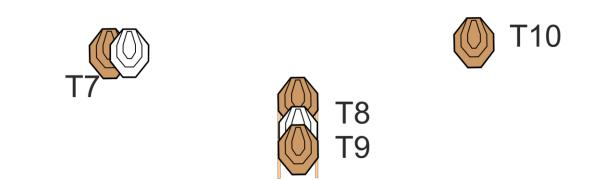
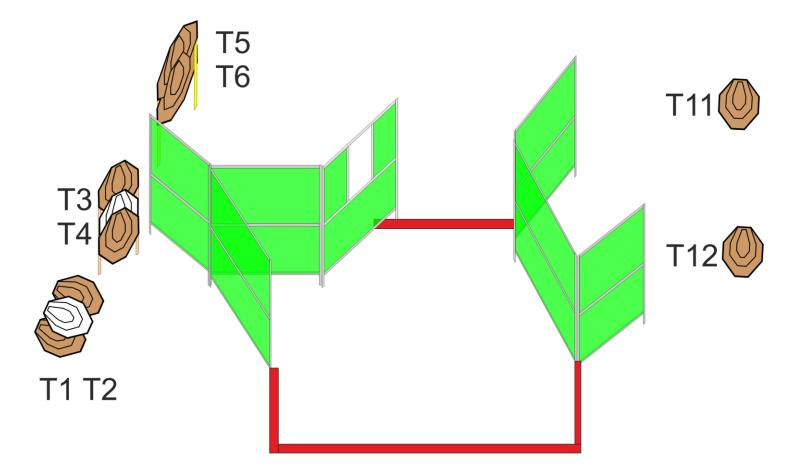
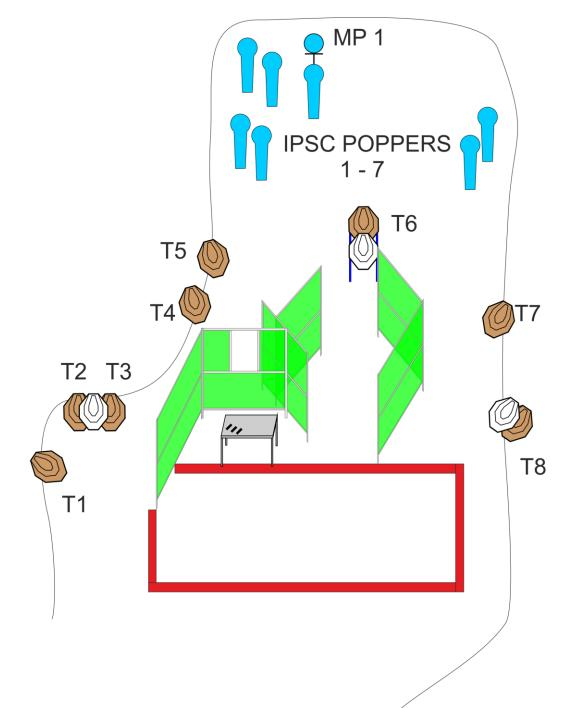
STAGE 1 box 1





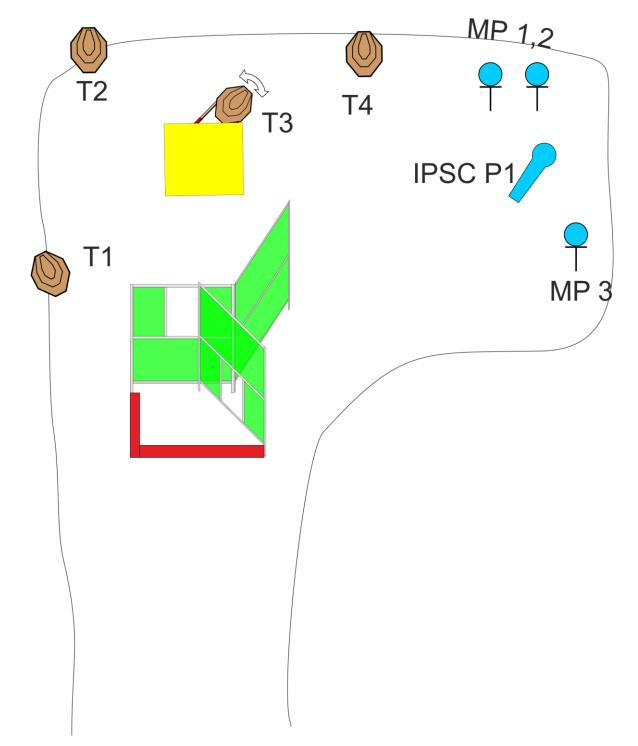
Targets:	12 x MINI IPSC Targets
Rounds to be scored:	24
Starting position:	The competitor is standing inside the marked area
Time starts:	Audible signal
Handgun Ready condition: Procedure: Safe angles of fire:	After audible signal engage the targets. Reduced to the height of the backstops.

STAGE 2 box 4



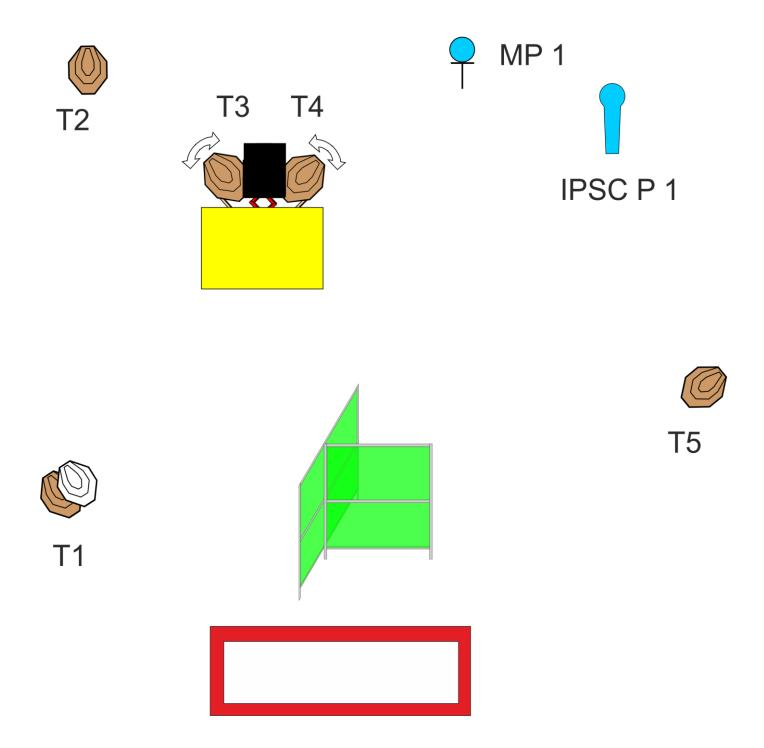
Targets:	8x IPSC Targets, 7 x IPSC Poppers, 1 x IPSC Metal Plate
Rounds to be scored:	24
Starting position:	The competitor is standing inside the marked area.
Time starts:	Audible signal
Handgun Ready condition:	Holstered, Chamber and magwell empty. All magazines on the table.
Procedure	After audible signal engage the targets.
Safe angles of fire:	Reduced to the height of the backstops.
_	

STAGE 3 box 5



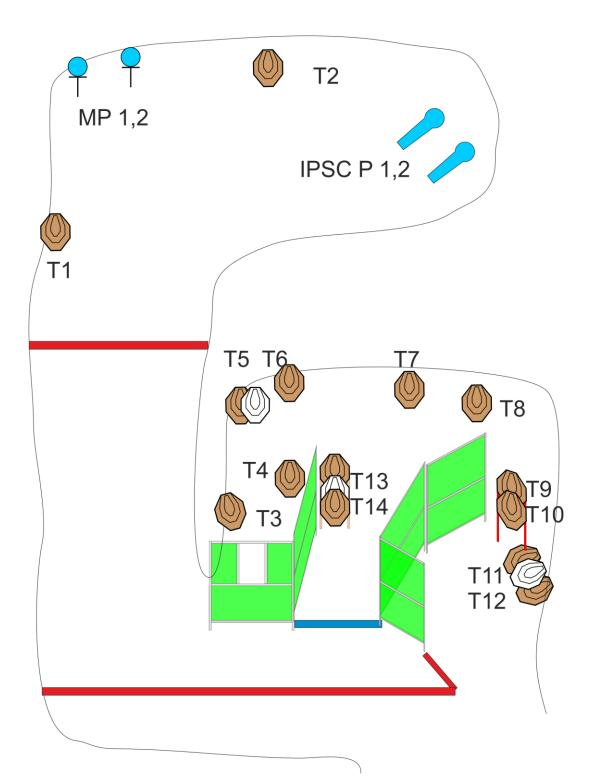
Targets:	4x IPSC Targets, 1 x IPSC Popper, 3 X IPSC Metal Plates
Rounds to be scored:	12
Starting position:	The competitor is standing inside the marked area.
Time starts:	Audible signal
Handgun Ready	•
condition:	
Procedure:	After audible signal engage the targets. IPSC Popper 1 activates
	T 3. Targets will remain visible at rest.
Safe angles of fire:	Reduced to the height of the backstops.
-	

STAGE 4 box 6



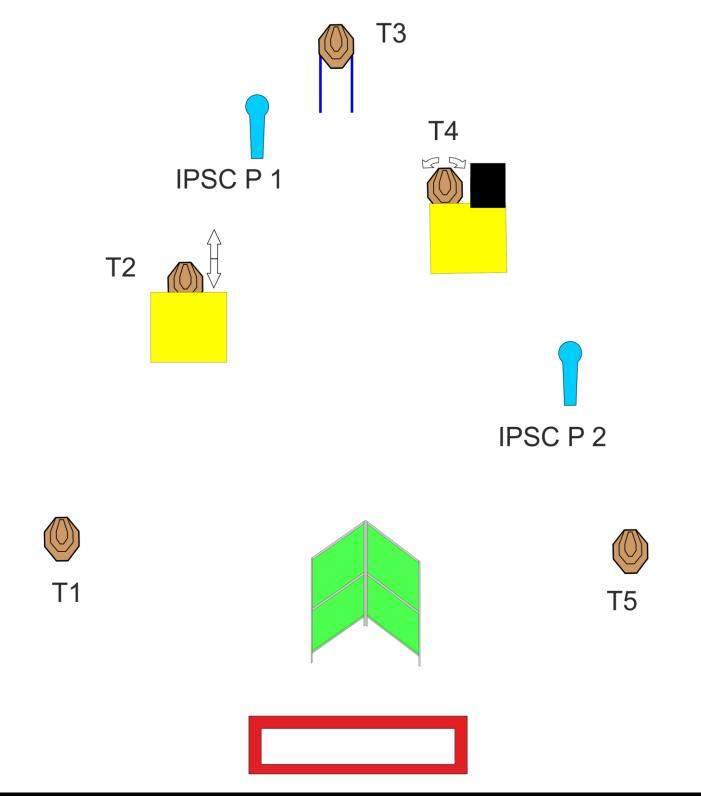
Targets: Rounds to be scored: Starting position:	5x IPSC Targets, 1 x IPSC Popper, 1 x IPSC Metal Plate 12 The competitor is standing inside the marked area.
Time starts: Handgun Ready condition:	Audible signal
Procedure:	After audible signal engage the targets. IPSC Popper 1 activates T3 and T4. Targets will remain visible at rest.
Safe angles of fire:	Reduced to the height of the backstops.

STAGE 5 box 9



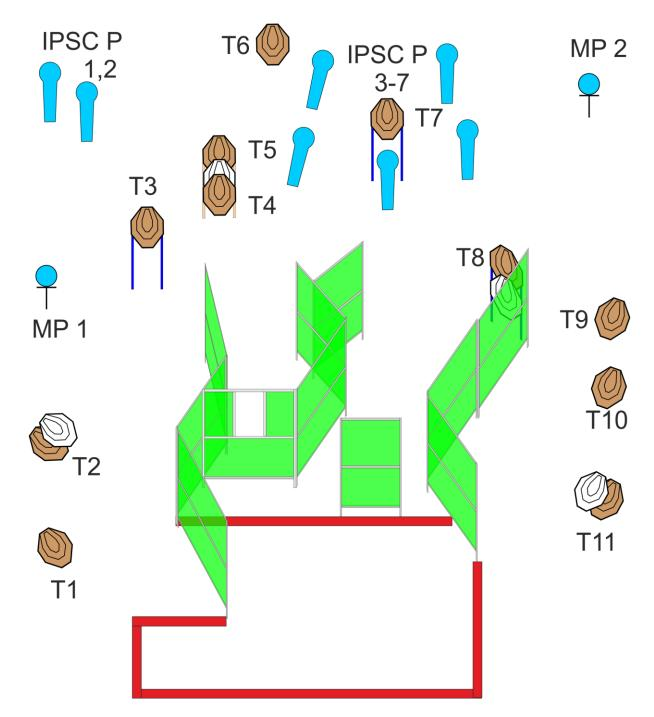
Targets:	14x IPSC Targets, 2 x IPSC Poppers, 2 X IPSC Metal Plates
Rounds to be scored:	32
Starting position:	The competitor is standing inside the marked area. Toes touching blue line
Time starts: Handgun Ready condition:	Audible signal
Procedure:	After audible signal engage the targets.
Safe angles of fire:	Reduced to the height of the backstops.

STAGE 6 box 11



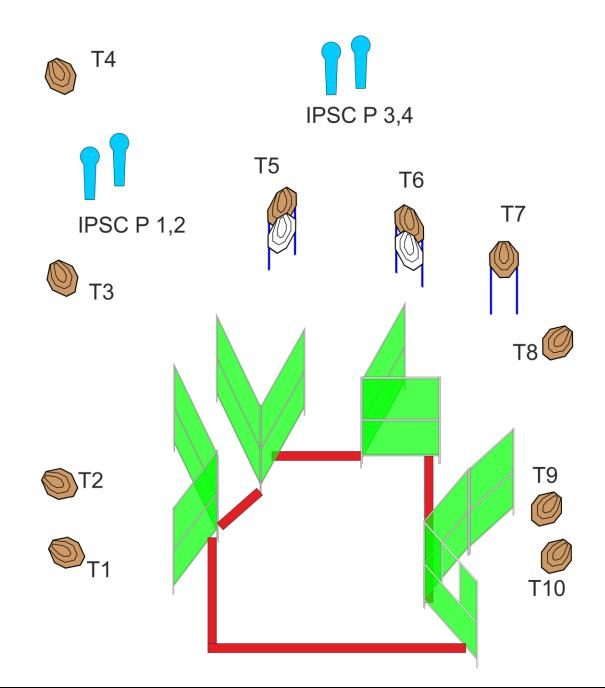
Targets:	5 x IPSC Targets, 2 x IPSC Poppers
Rounds to be scored:	12
Starting position:	The competitor is standing inside the marked area.
Time starts:	Audible signal
Handgun Ready	
condition:	
Procedure:	After audible signal engage the targets. IPSC Popper 1 activates T 2,
	IPSC Popper 2 activates T 4. Target will remain visible at rest.
Safe angles of fire:	Reduced to the height of the backstops.

STAGE 7 box 12



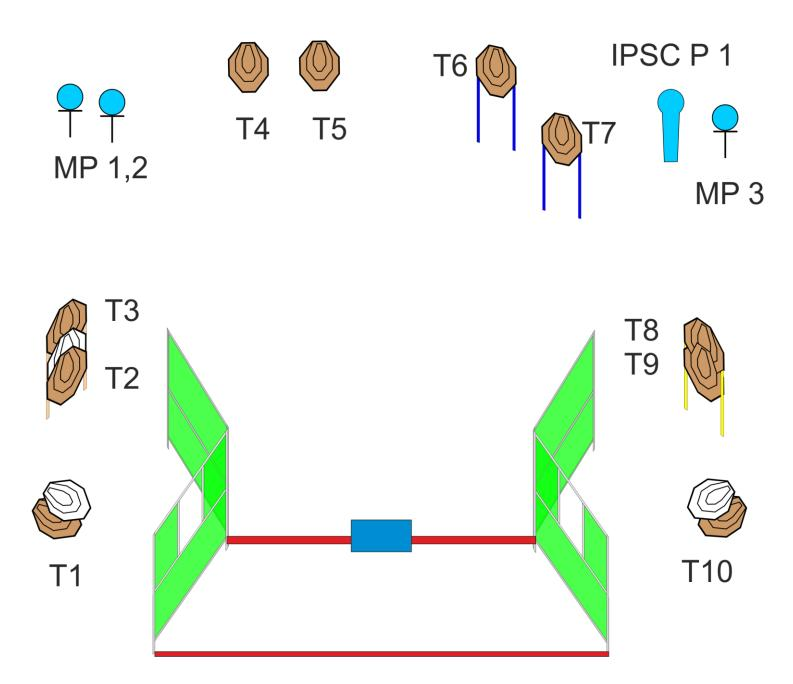
Targets:	11x IPSC Targets,7 x IPSC Poppers, 2x IPSC Metal Plates
Rounds to be scored:	31
Starting position: Time starts: Handgun Ready condition:	The competitor is standing inside the marked area. Audible signal
Procedure:	After audible signal engage the targets
Safe angles of fire:	Reduced to the height of the backstops.

STAGE 8 box 14



Targets:	10 x IPSC Targets, 4x IPSC Poppers.
Rounds to be scored:	24
Starting position:	The competitor is standing inside the marked area.
Time starts: Handgun Ready condition:	Audible signal Gun is holstered. Magazine inserted, chamber is empty
Procedure:	After audible signal engage the targets
Safe angles of fire:	Reduced to the height of the backstops.

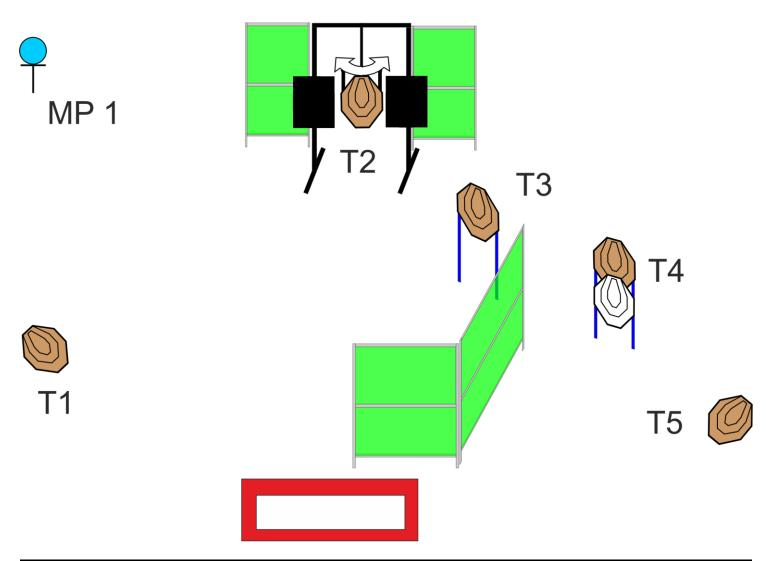
STAGE 9 box 17



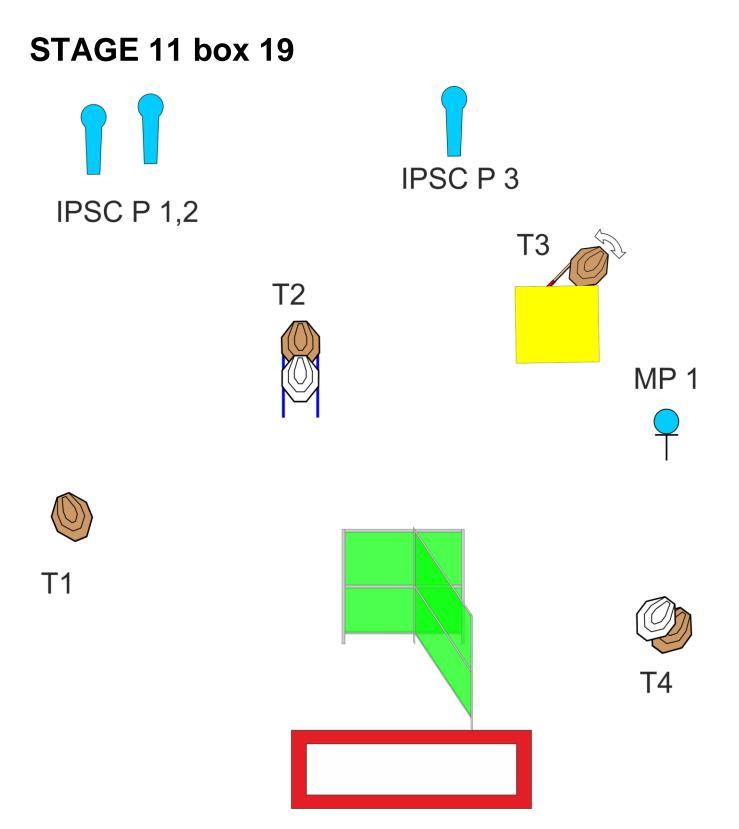
Targets: Rounds to be scored:	10 x IPSC Targets, 1x IPSC Popper, 3 x Metal Plates 24
Starting position:	The competitor is standing inside the marked area. Toes touching blue line.
Time starts: Handgun Ready condition:	Audible signal
Procedure:	After audible signal engage the targets
Safe angles of fire:	Reduced to the height of the backstops.

STAGE 10 box 18

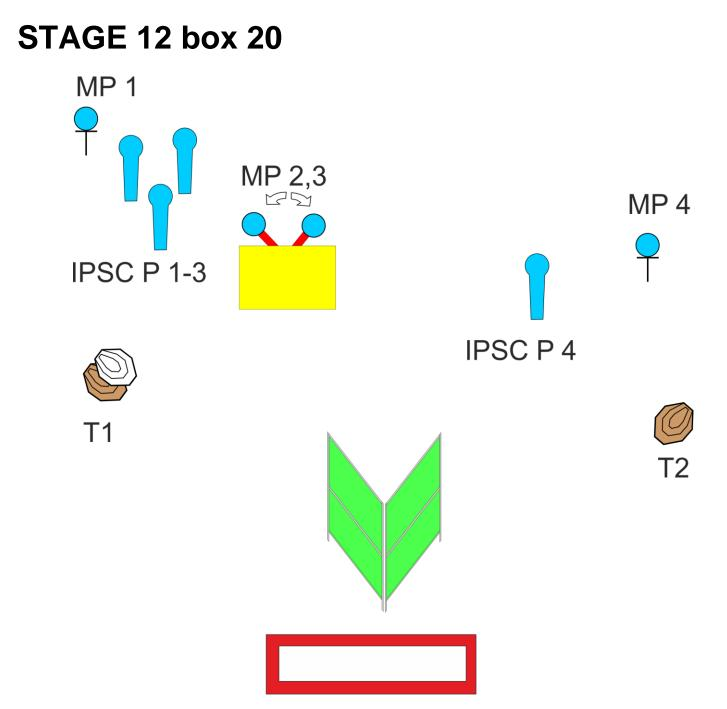




Targets: Rounds to be scored:	5 x IPSC Targets, 1x IPSC Popper, 1x IPSC Metal Plate 12
Starting position: Time starts: Handgun Ready condition:	The competitor is standing inside the marked area. Audible signal
Procedure:	After audible signal engage the targets. IPSC Popper 1 activates T 2. Targets will remain visible at rest.
Safe angles of fire:	Reduced to the height of the backstops.



Targets:	4 x IPSC Targets, 3 x IPSC Poppers,1 x IPSC Metal Plate
Rounds to be scored:	12
Starting position:	The competitor is standing inside the marked area. Left or right foot touching blue line.
Time starts:	Audible signal
Handgun Ready condition:	
Procedure:	After audible signal engage the targets. IPSC Popper 3 activates T 3. Targets will remain visible at rest.
Safe angles of fire:	Reduced to the height of the backstops.



Targets: Rounds to be scored: Starting position: Time starts: Handgun Ready condition:	2x IPSC Targets, 4x IPSC Poppers, 4x IPSC Metal Plates 12 The competitor is standing inside the marked area. Audible signal
Procedure:	After audible signal engage the targets, IPSC Popper 4 activates IPSC Metal plate 1, 2. Metal plates will remain visible at rest.
Safe angles of fire:	Reduced to the height of the backstops.